

Welcome!

Hello! Thank you so much for your purchase! My name is Nicole Absher, and I am one half of Two Sisters Therapy. I would love to connect with you! You can find me @twosisterstherapy on the social media platforms below. Just click the images!

I hope that you are 100% satisfied with your purchase. If you do find any errors or have any questions, please contact me at <u>nicoleaabsher@att.net</u> prior to leaving feedback so that I can fix it ASAP. Remember to leave feedback on your purchases so that you can earn TPT credits!



This resource is for personal use/single classroom use only. No part of this document may be distributed, posted on the internet, copied, sold or edited without the direct permission of the author. This product is protected under the Digital Millennium Act. If you would like to share this resource, please purchase additional licenses in <u>my TPT store</u>. You may feature this resource on a website or social media as long as you give credit and it links back to my TPT store or social media platform.



WHAT'S INCLUDED?

- > 2 color and 2 black/white "What's Wrong?" picture scenes targeting vocalic /r/, /s/, /z/, /sh/, /ch/, /l/, /k/, /g/ in a carryover activity.
- 1 color and 1 black/white "What's Wrong?" picture scene targeting /th/ in a carryover activity.
- 1 color and 1 black/white, error free scene in case your students need an error free picture to compare to.

DIRECTIONS:

- Circle, point to, or color (black and white picture scenes) the errors.
- Laminate for multiple uses.
- Use your best sounds to describe what is wrong in the scene.
- Don't forget to use complete sentences.
- See if you can find all the errors!
 - A word list is provided. Target words/sounds range from 10-18 words per picture in all positions.
- Students can also describe the color and error free scene using complete sentences and their best sounds.
- Extend the Activity: Use the pictures to work on written language as well. Have students write down what is wrong with the scene using complete sentences. Then they can read their writing sample back while practicing using their best speech sounds!



Error free picture scene (in case your students need to see what the picture should look like).

WHAT'S WRONG WORD LISTS					
R Word ListSoccer ballCheckerboardBerriesForksDinosaurFarmerSharksCloverCherriesBlendersHeartCardsSuperhero	 <u>R Word List</u> Carrots Feathers Hamburger Turkey Mustard Bucket of water Berries Heart Anchors Acorns Alligators Turtle Cereal Tractor Blender Airplane 	 <u>K Word List</u> Bucket Candles Book Cactus Candy canes Compass Cookle Bear cub Canoe Canoe Can Couch Taco Slice of cake Acorn Bicycle Tractor 	 <u>K Word List</u> Cactus Candy cane Coin Ketchup Cash Couch Zucchini Ice cream cone Cupcake Apple cores Compass Cans Candles Acorn Car Catch Cap 	G Word ListHamburgerDragon flyEagleEagleFlagGarbageGiftHot dogYoga girlMagnetsWagonGoatEggplantPenguinGoldfishFlamballsFlamballsFlamingo	 <u>G Word List</u> Flamingo Gummy bears Zigzag Yoga girl Goldfish Lady bug Flag Dragonfly Go Gift Hamburger Magnets Tiger Eggs Gate Dig Gecko
S Word List Baseball Cereal Spoons Pencils Socks Soccer balls Dice Superhero Horse Princess Princess Sailboat Lips Whistle Glasses Dresser	S Word ListIceCactusCompassDiceFrostingSoccer ballGrasshopperWhistleSofaLip glossPrinceSubmarineLipsGlassCerealPencilSpoons	TH Word List Bathtub Feather Teeth Smoothle Thorns Three Earth South Mouth Zither 	 SH Word List Fishbowl Dishes Horseshoes Marshmallows Mushroom Paintbrushes Shaggy dog Starfish Spaceship Mustache Pincushion Flashlight 	 SH Word List Bookshelf Cash Horseshoes Radishes Paintbrush Starfish Nail polish Sugar Mustache Pincushion Question mark Tissues Marshmallows Lamp shade Mushroom Shaggy dog Dishes 	L Word List Alien Candles Nail polish Laundry basket Yellow crayon Vheel Violin Volleyball Lightbulb Grill Lemon Lips Pretzel Ladybug Lion Drill Lemonade

WHAT'S WRONG WORD LISTS

<u>L Word List</u>

- Beach ball
 Lightbulb
 Lollipops
 Ladybug
 Lamp shade
 Marshmallows
 Yellow crayons
 Nall polish
- Grill
- Loaf of bread
- Leaves
- Laundry basket
- Candles
- Bookshelves
- Mail

<u>Z Word List</u>

Z Word List

Xylophone

Berries

Zippers

Cheese

Raisins

Balloons

Present

Kazoos

Zigzag lines

Zinnia

Keys

Pizza

Eggs

Music notes

Gummy bears

700

- Chimpanzee
- 🗖 Zinnia
- Bees
- CheesePresent
- Music notes
- Zippers
- Shells
- Zigzag lines
- Newspaper
 - Xylophone
 - Zither
 - Raisins
 - 🗖 Eggs
 - Pizza
 - Cookies
 - Berries

CH Word List

- Cheese
- Bench
- Beach ball
- Chains
- Cherries
- Cheeseburgers
- 🗖 Lunch
- Ketchup
- Chalk
- Catch
- Wrenches
- Checkmark
- Chest
- Key chain
- KetchupLunch
 - Chest

Urchin

CH Word List

Chips

Beach ball

Checkmark

Cherries

Chicken

Chips

Pitcher

Couch

Watches

Wrenches

Cheeseburger

Hot chocolate

- Cheese
- Key chain





MASTER PICTURE



FOR R CARRYOVER

FOR R CARRYOVER





for K carryover



FOR K CARRYOVER





FOR G CARRYOVER



FOR G CARRYOVER



FOR S CARRYOVER



FOR S CARRYOVER



FOR Z CARRYOVER



FOR Z CARRYOVER




FOR #1 Carryover



FOR SH Carryover



FOR SH Carryover




FOR L CARRYOVER




FOR L CARRYOVER




FOR CH Carryover



FOR CH Carryover





MASTER PICTURE




FOR R CARRYOVER


FOR R Carryover






FOR K Carryover






© IWOSISIERSILIERAPY


FOR G CARRYOVER




FOR G CARRYOVER




FOR S CARRYOVER




FOR S Carryover




FOR Z CARRYOVER




FOR Z CARRYOVER




FOR #1 Carryover




FOR SH Carryover




FOR SH Carryover



FOR L CARRYOVER




FOR L Carryover



FOR CH Carryover

FOR CH CARRYOVER



LOOKING FOR A FUN WAY TO ENGAGE YOUR STUDENTS? CHECK OUT THESE OTHER POPULAR SPEECH THERAPY RESOURCES!

Nicole Absher Two Sisters Therapy



Are you on Instagram? Follow us <u>@TwoSistersTherapy</u> for fun therapy ideas!





Use **#TwoSistersTherapy** to share your favorite therapy tips, tricks, tools and ideas. I would love to see them and share some as well!

> Thank you! Nicole

Thank you to these designers



